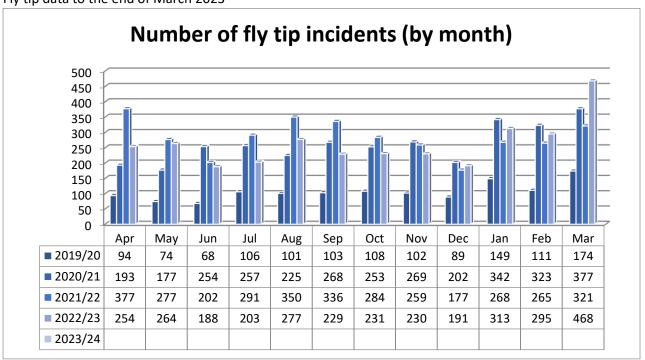
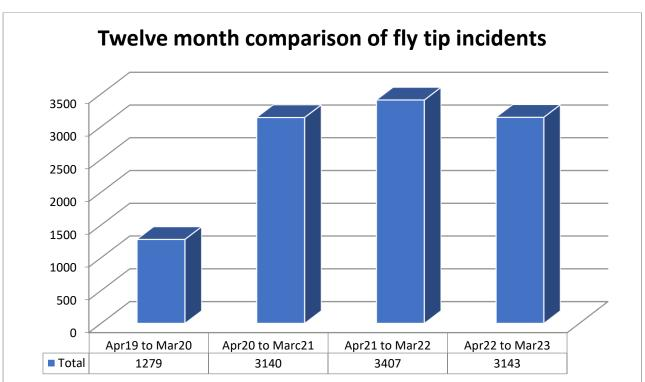
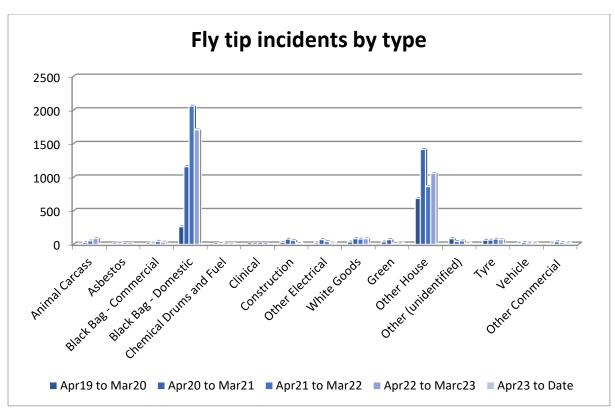
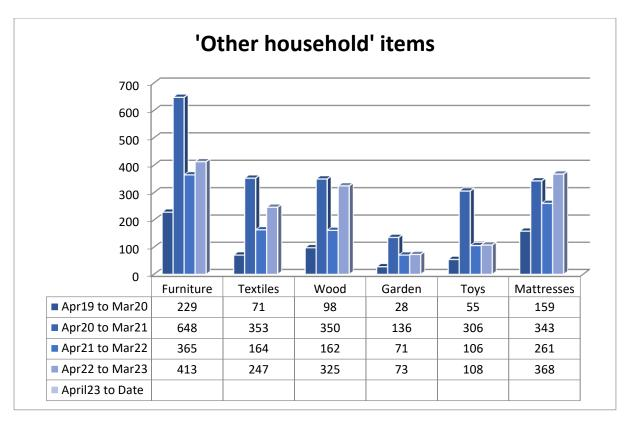
Fly tip data to the end of March 2023







| | Apr19 to | Apr20 to | Apr21 to | Apr22 to |
|------------------------|----------|----------|----------|----------|
| Primary Waste Type | Mar20 | Mar21 | Mar22 | Marc23 |
| Animal Carcass | 11 | 28 | 54 | 90 |
| Asbestos | 6 | 11 | 2 | 4 |
| Black Bag - Commercial | 5 | 20 | 46 | 37 |
| Black Bag - Domestic | 264 | 1160 | 2061 | 1708 |
| Chemical Drums and | | | | |
| Fuel | 3 | 14 | 5 | 6 |
| Clinical | 0 | 2 | 0 | 0 |
| Construction | 32 | 79 | 62 | 15 |
| Other Electrical | 23 | 73 | 45 | 22 |
| White Goods | 37 | 85 | 82 | 87 |
| Green | 38 | 72 | 13 | 9 |
| Other House | 687 | 1417 | 862 | 1059 |
| Other (unidentified) | 86 | 43 | 53 | 13 |
| Tyre | 63 | 67 | 80 | 74 |
| Vehicle | 13 | 29 | 21 | 9 |
| Other Commercial | 11 | 40 | 27 | 10 |



This does not correspond exactly to the number of 'other household' items overall because there may be multiple types of items in one 'other household' incident.

